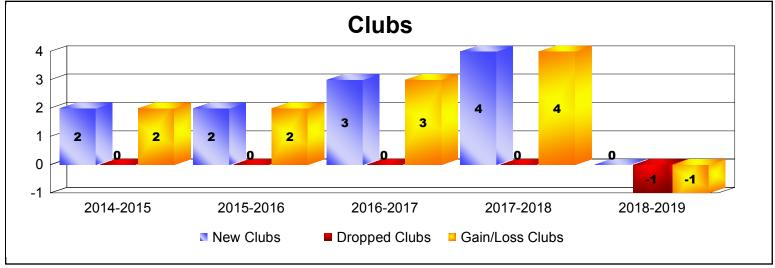
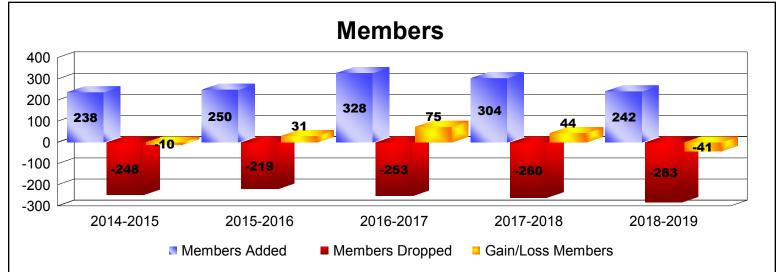
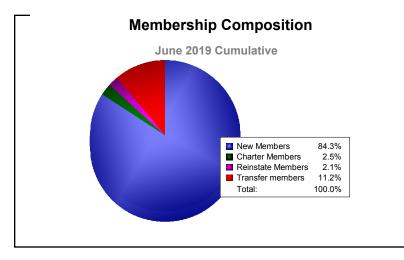
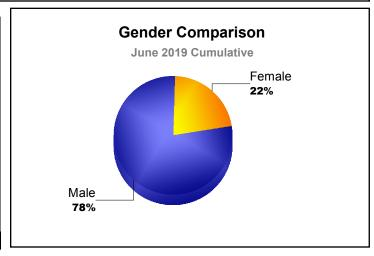
District 108IB1 As of June 2019 Cumulative

Year	New Clubs	Dropped Clubs	Gain/ Loss Clubs	New Members	Charter Members	Reinstate Members	Transfer Members	Total Member Added	Total Members Dropped	Gain/ Loss Members
2014-2015	2	0	2	160	45	1	32	238	-248	-10
2015-2016	2	0	2	176	64	3	7	250	-219	31
2016-2017	3	0	3	240	72	8	8	328	-253	75
2017-2018	4	0	4	199	89	4	12	304	-260	44
2018-2019	0	-1	-1	204	6	5	27	242	-283	-41
Average	2	0	2	196	55	4	17	272	-253	20









MBR0065 Page 1 of 1 10/3/2019 3:08:11PM